

DELHI PUBLIC SCHOOL

SAIL Township, Ranchi

SUMMER HOLIDAY HOMEWORK

Session-2024-25

Class- Prep

Name: _____

_____ Sec: _____ Roll No. ____



This summer be

<u> Summer Superhero'!</u>






Read a book



Start your day with blessings of elders



Clean your room



Go on evening walk with parents/Grand parents





Save water



Make a bird feeder



Water plants



Help your mother



Skill development: Social skills

ENGLISH

1. Students you have already learnt the formation of three letter words using vowels a,e,i,o,u. Let's complete the given story by giving it a suitable title and writing a name for each picture given. Try to read and learn the story.

Thea	nd the	lived in a_	The
was	big. They had	l a lot of fun.	A
	TEUN		Fron
came to take th	nein	the	The
_1			
ran into the	The_	had d	
	The state of the s	<u>f</u>	9
and a	. The	got into the	
•	-		
The w	rent away in	the	
	STATE OF THE PARTY	-	
Thear	nd the	_were happy	j -

Skill Learnt: Phonetic Skills, Reading Skills and Word Formation

2. "Gratitude turns what we have into enough."

Prepare a gratitude rainbow with the help of your parents. Write seven things that makes you feel grateful. Use A-4 size colourful sheets, decorate it and bring it to school after vacation.


Picture for reference:→



3. Assignment: Do page nos. 9-19 of your cursive writing book. (C.P.) and practice cursive writing from A to Z (capital and small).

HINDI

❖ हाथी के कान में कुछ वर्ण लिखें है । उन्हें जोड़कर दो, तीन, और चार अक्षर वाले शब्द
बनाओ ।



तीन वर्ण	चार वर्ण
	तीन वर्ण

2. रचनात्मक कार्य : बच्चों दो, तीन और चार वर्णों के शब्द बनाकर एक टेबल—मैट बनाए और उसे सजाएँ।

आवश्यक सामग्री :	मटर
• A3/A4 Size कागज	बरगद अचकन
• मोटा रंगीन कागज	अनार टब
Sketch pens	कमल कल सड़क
• सजावट का सामान	फल

अपने टेबल-मैट को स्कूल लेकर आएँ और अपनी अध्यापिका और सहपाठियों को दिखाएँ।

Skill Learnt: Word Formation and Creative Skills

3. Assignment: स्वर और व्यंजन का अभ्यास अपनी Mixed Copy में करें।

MATHS

1. Prepare a comparison chart using A-4 coloured sheet on a half chart paper and labelling it using pictures as per the instruction.

Demonstrate:

Big - Small (bird)

Tall - Short (animal)

Thick - Thin (human)

Full - Empty (glass)

Far – Near (object/house)

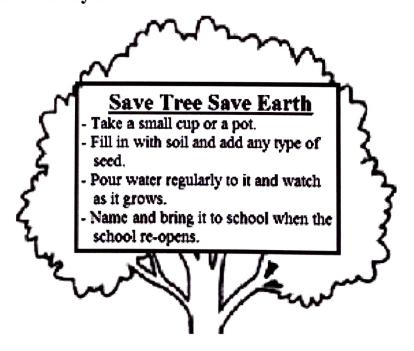
2. Assignment: Write and learn numbers and their number-names from 0-20 in your mixed copy neatly.

E.V.S

1. NATURE WALK: Take a nature walk in the evening during your vacation. Draw and label two pictures of Living Things and Non-Living Things you saw during your walk.

Living Thing	Non-Living Thing
	·

2. Environmental Activity:



Note: No extra work should be done in your mixed copy. The work should be done very neatly.

